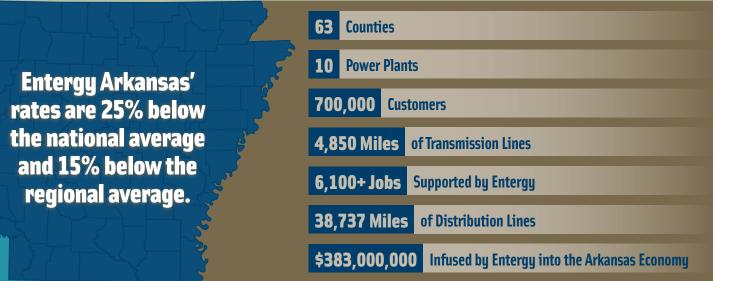

# ENTERGY ARKANSAS ECONOMIC IMPACT of Entergy Arkansas Inc. to the Arkansas Economy





Every \$1 Entergy spends in Arkansas stimulates an additional \$2 in economic activity.



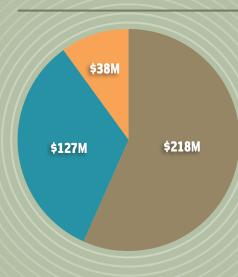
For every 10 Entergy jobs in Arkansas, 13 additional jobs are supported

#### INVESTING IN INFRASTRUCTURE

Entergy Arkansas anticipates its capex will grow from about \$350 million in 2010 to over \$700 million annually as it expands and improves its infrastructure within Arkansas. Entergy broke ground on a \$23 million Transmission Operations Center in November 2014. When completed, the facility will employ around 90 workers.







#### Entergy's Spending During 2014 Stimulated \$**383M** in Sales

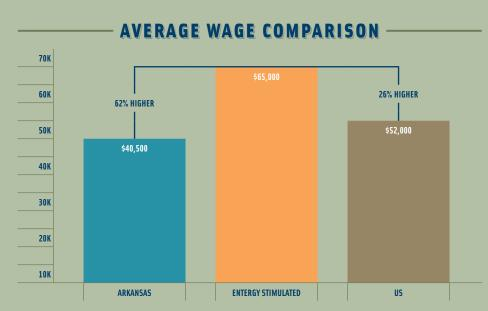
- Entergy Spending with Arkansas-based Suppliers
- Sales Stimulated by Employees' Local Spending in Arkansas
  - Sales in Extended Supply Chain



Entergy Arkansas is a vital and proactive member of Arkansas' economic development community.



State and Local Taxes



The average wage for the jobs supported by Entergy in Arkansas during Fiscal 2014 was \$65,500. This was 26 percent above the national average and 62 percent above the Arkansas average. The main driver was higher wages for the highly-skilled jobs required for Entergy's operations.

## The \$127 million

in state and local tax revenues generated

during Fiscal 2014 is

equivalent to the funds

needed to send 14,300

## Arkansas children





**COMMUNITY INVOLVEMENT** 

#### \$5.7 Million in Charitable Gifts



36,000 Volunteer Hours

## Economic Contribution of Entergy to Arkansas

TYPE	JOBS (WORKERS)	CONTRIBUTION TO GSP (\$M)	WAGES (\$M)
DIRECT	2,691	638.9	269.4
INDIRECT	1,524	83.2	63.1
INDUCED	1,893	134.7	69.8
TOTAL	6,108	856.8	402.2

For more information call Entergy's Business & Economic Development line at 501.377.4434.